

ELKO EP, s.r.o.

Palackého 493 769 01 Holešov, Všetuly Czech Republic Tel.: +420 573 514 211 e-mail: elko@elkoep.com www.elkoep.com

Made in Czech Republic 02-3/2017 Rev.: 3



PRI-51

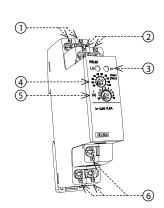
Monitoring current relay



Characteristics

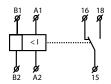
- serves for monitoring of heating poles in rail-switches, heating cables, current flow indication, monitoring of take-OFF in 1-phase engines slight...
- adjusting of actualing current via potentiometer, choice from 7 ranges:
 AC 0.05 0.5 A; AC 0.1 1 A; AC 0.2 2 A; AC 0.5 5 A; AC 0.8 8 A; AC 0.1 10 A;
 AC 1.6 16 A
- adjustable delay 0.5 10 s (eliminat short current peaks, on of short...)
- possible to use for scanning of current from current transformer
- universal supply oltage AC 24 240 V and DC 24 V
- supplying is not galvanically separated from measured current
- output contact: 1x changeover 8 A
- 1-phase version, 1-MODULE, DIN rail mounting, replacement for PRI-31

Description

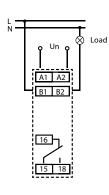


- 1. Supply voltage terminals
- 2. Measuring input (only AC)
- 3. Output indication
- Setting of currentlevel it's crossing over is indicated by closed relay and shining of red LED diode
- 5. Setting of delay delay of output reaction to crossing over the set current level
- 6. Output contacts

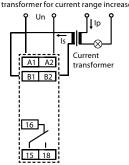
Symbol



Connection



Example of connection PRI-51 with current transformer for current range increase



Setting of currentlevel in % from range:

PRI-51/0.5A; PRI-51/1A; PRI-51/2A; PRI-51/5A; PRI-51/8A; PRI-51/16A



Setting of currentlevel in A:

PRI-51/0.1-10A



Type of load	 cos φ ≥ 0.95 AC1	—(M)— AC2	—(M)— AC3	चििक्क AC5a uncompensated	AC5a compensated	HAL 230V AC5b	AC6a	_^^ AC7b	AC12
Mat. contacts AgNi, contact 8A	250V / 8A	250V / 3A	250V / 2A	230V / 1.5A (345VA)	х	300W	х	250V / 1A	250V / 1A
Type of load	<u>∃</u> € }	_ 		 DC1	—(M)—	M DC5	 DC12	_ 	_
Mat. contacts AgNi, contact 8A	х	250V / 3A	250V / 3A	24V / 8A	24V / 3A	24V / 2A	24V / 8A	24V / 2A	х

PRI-51

Supply				
Supply terminals:	A1 - A2			
Voltage range:	AC 24 - 240 V and DC 24 V (AC 50 - 60 Hz)			
Burden:	max. 25 VA / 1.6 W			
Max. dissipated power				
(Un + terminals):	2.5 W			
Supply voltage tolerance:	-15 %; +10 %			

		ng		

Load:	between B1 - B2			
Current range:	PRI-51/0.5A: AC 0.05-0.5A	PRI-51/8A: AC 0.8-8A		
- Carrettanger	PRI-51/1A: AC 0.1-1A	PRI-51/0.1-10A: AC 0.1-10 A		
	PRI-51/2A: AC 0.2-2A	PRI-51/16A: AC 1.6-16A		
	PRI-51/5A*: AC 0.5-5A	(AC 50-60 Hz)		
Max. permanent current:	PRI-51/0.5A:	2 A		
	PRI-51/1A:	4 A		
	PRI-51/2A:	8 A		
	PRI-51/0.1-10A: 10A			
	PRI-51/5A, PRI-51/8	A, PRI-51/16A: 17 A		
Inrush overload < 1 s:	50 A			
Current adjustment:	potentiometer			
Time delay:	adjustable, 0.5 - 10 s			

Accuracy

Setting accuracy (mechanical):	5 %
Repeat accuracy:	< 1 %
Temperature dependancy:	< 0.1 % / °C (°F)
Limit values tolerance:	5 %
	(10 % for 0.05 - 0.5 A and 0.1 - 10 A range)
Hysteresis (fault to OK):	5 %

Output

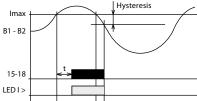
Number of contacts:	1x changeover / SPDT (AgNi / Silver Alloy)
Current rating:	8 A / AC1
Breaking capacity:	2000 VA / AC1, 240 W / DC
Output indication:	red LED

Other information

Other information			
Operating temperature:	-20 °C to 55 °C (-4 °F to 131 °F)		
Storage temperature:	-30 °C to 70 °C (-22 °F to 158 °F)		
Electrical strength:	4 kV (supply - output)		
Operating position:	any		
Mounting:	DIN rail EN 60715		
Protection degree:	IP40 from front panel / IP10 terminals		
Overvoltage cathegory:	III.		
Pollution degree:	2		
Max. cable size (mm²):	solid wire max. 2x 2.5 or 1x 4/		
	with sleeve max. 1x 2.5 or 2x 1.5 (AWG 12)		
Dimensions:	90 x 17.6 x 64 mm (3.5" x 0.7" x 2.5")		
Weight:	72 g (2.54 oz.)		
Standards:	EN 60255-1, EN 60255-26, EN 60255-27		

^{*} Applicable also for current transformer.

lmax Hysteresis



Monitoring relay PRI-51 is designated to monitor current levels in 1-phase AC circuits. Its slight setting of actuating current predeterminate this relay for many applications. Output relay is in normal state opened. After crossing over the set current level, relay will closed after set delay time (0.5 - 10 s). When returning from a faulty state to normal, hystersis (5 %) applies. An advantage of this relay is an universal supplying. It is possible to monitor load, which doesn't have the same supply as the monitoring relay PRI-51. It is possible to increase the range of PRI-51 by using an external current transformer.

Warning

The device is constructed to be connected into 1-phase main and must be installed in accordance with regulations and norms applicable in a particular country. Installation, connection and setting can be done only by a person with an adequate electro-technical qualification which has read and understood this instruction manual and product functions. The device contains protections against over-voltage peaks and disturbing elements in the supply main. Too ensure correct function of these protection elements it is necessary to front-end other protective elements of higher degree (A. B. C) and screening of disturbances of switched devices (contactors, motors, inductive load etc.) as it is stated in a standard. Before you start with installation, make sure that the device is not energized and that the main switch is OFF. Do not install the device to the sources ofexcessive electromagnetic disturbances. By correct installation, ensure good air circulation so the maximal allowed operational temperature is not exceeded in case of permanent operation and higher ambient temperature. While installing the device use screwdriver width approx. 2 mm. Keep in mind that this device is fully electronic while installing. Correct function of the device is also depended on transportation, storing and handling. In case you notice any signs of damage, deformation, malfunction or missing piece, do not install this device and claim it at the seller. After operational life treat the product as electronic waste.